

EVE Energy Co., Ltd

Product Specification

File No: LF304-72174

Version: B

Effective Date: 2020-06-15

Product:	LFP Power Battery	
Model:	LF304	
Specification:	3.2V/304Ah	
Draft:		
Checked:		
Approved:		
Customer Approval:		

Mail: sales@evebattery.com

Address: No.68, Jingnan Avenue High-Tech Zone, Duodao District, Jingmen, Hubei



Specification Revision History

Version
А
В
_



Contents

1	Scope1				
2	Description and Model1				
3	General Technical Parameter				
4	Test Conditions				
5	Main Performance				
6	Transportation	ł			
7	Storage5	,			
8	Precautions	,			
A	ppendix I: 2D battery diagram6	;			
Ap	pendix II: Battery coding rules6	j			
Ap	pendix III: Battery appearance picture7	,			
Ap	Appendix IV: Battery Packing Diagram				
Ap	Appendix V: Battery performance graph				



Version: B

Scope 1

This specification is applied to Rechargeable LFP Power Battery with aluminum shell manufactured by EVE Energy Co., Ltd., in which the description and model, main performance, test conditions and precautions of the product are included.

The product can be applied for Vehicle power supply, Storage system, etc.

Description and Model 2

2.1 Description: LFP Li-ion Power Battery with aluminum shell.

2.2 Model: LF304.

General Technical Parameter 3

No.	I	tem	Parameter	Remark
1	Typical Capacity		304Ah	
2	Typical Voltage		3.2V	(25±2)°C, Standard charge and discharge
3	AC Impedance Resistance		≤0.5mΩ	
4	Standard charge	Charge/Discharge Current	0.5C/0.5C	(25, 12)%C
4	and discharge	Charge/Discharge Cut-off Voltage	3.65V/2.5V	(25±2)°C
_	Max Charge/Discharge Current	Continuous Charge/Discharge Current	0.5C/1C	Reference Continuous/Pulse Charge/Discharge Current Map
5		Pulse Charge/Discharge Ccurrent (30s)	2C/2C	
6	Recommended SOC window		10%~90%	N.A.
7	Charging Working Temperature		0°C~60°C	Reference Continuous/Pulse
8	Discharging Working Temperature		-30°C~60°C	Charge/Discharge Current Map
9	StorageShort Term(Within aTemperatureMonth)		-20°C~45°C	N.A.



LF304(3.2V 304Ah) Product Specification Version: B

[`	,	
		Long Term(W Year)	o°C~35°C	
10	Si	orage Humidity	<95%	
11	Monthly Self-discharge Rate		≤3%/M	(25±2)°C, Storage SOC 30%∼50%SOC
12		Width	173.5±1.0mm	
13		Thickness(300 ± 20 40%SOC)	kgf, 72.0±1.0mm	
14	Dimension	High(total)	208.8±1.0mm	Deference Annendiy I
15		High(subject)	204.5±1.0mm	Reference Appendix I
16		Tab Distance	90.0±0.3mm	
17		Weight	5.49±0.3kg	

4 Test Conditions

4.1 Test Environmental conditions

Temperature: (25±2) ℃

Relative Humidity: $15\% \sim 85\%$

Atmospheric Pressure: 86KPa~106KPa

4.2 Standard Charge

The standard charge means charging the cell with charge current 0.5CA and constant voltage 3.65V at $(25\pm2)^{\circ}$ C, 0.05C cut off.

4.3 Standard Discharge

The standard discharge means discharging the cell with discharge current 0.5CA and cutoff

voltage 2.5V at (25±2) $^{\circ}$ C. If required, the battery can be discharged at 1.0CA constant current to a cutoff voltage of 2.5V.

5 Main Performance

5.1 Electrical performance



LF304(3.2V 304Ah) Product Specification Version: B

No.	Item	Requipments	Measuring Procedure
1	C-Rate DisCharge Performance at 25℃	Discharge Capacity/ Typical Capacity×100% A) 0.5C(A)≥100% B) 1.0C(A)≥100%	After standard charge and 1h rest, discharge to 2.5V cutoff with the current of 0.33C(A), 0.5C(A), 1C(A) respectively. Repeating 3 times, if the capacity is not qualified.
2	Discharge performance at different temperatures	Discharge Capacity/ Typical Capacity×100% A) 55℃时≥95% B) -20℃时≥70%	 A) After standard charge and 5h rest at 55 ±2°C, discharge to 2.5V cutoff with the current of 1.0C(A); B) After standard charge and 24h rest at -20±2°C, discharge to 2.0V cutoff with the current of 1.0C(A);
3	Charge Retention and Recovery at 25℃	Remaining Capacity ≥ Typical Capacity ×95% Recovery Capacity≥Typical Capacity ×97%	After standard charge and open the circuit for 28 days at 25 °C, discharge to 2.5V cutoff with the current of 1.0C(A), recorded as remaining capacity; After standard charged and 30mins rest, discharge current 1.0CA with 2.5V cut-off at (25 \pm 2) °C, recorded as Recovery Capacity.
4	Cycle Life at 25℃	≥3500 cycles @250A/250A	At 25 ± 2 °C, the battery under 300kgf fixture : charging the cell with charge current 250A and constant voltage 3.65V,0.05C cut off rest for 30min,discharge to 2.5V cut off with the current of 250A, rest for 30min,and then start the next cycle,end with the capacity decrease to 80% of the initial capacity.The number of cycles is defined as the cycle life of the battery
5	Cycle Life at 45℃	≥1800 cycles @250A/250A	At 45 ± 2 °C, the battery under 300kgf fixture : charging the cell with charge current 250A and constant voltage 3.65V,0.05C cut off,rest for 30min,discharge to 2.5V cut off with the current of 250A, rest for 30min,and then start the next cycle,end with the capacity



LF304(3.2V 304Ah) Product Specification Version: B

				decrease to 80% of the initial capacity. The
				number of cycles is defined as the cycle life
				of the battery
	End of Life	Capacity/Typical	Consista	During the use of the battery, when the end
6			Capacity	of life is exceeded, should stop use the
	Management	<70%		battery.

5.2 Safety performance

No.	Item	Requirements	Measuring Procedure
1	Over Discharging	No explosion, No fire, No leakage	
2	Over charging	No explosion, No fire	
3	Short circuit Test	No explosion, No fire	
4	Drop Test	No explosion, No fire, No leakage	Reference: GB/T 31485-2015 < «Safety
5	Heating	No explosion, No fire	requirements and test methods for traction battery of electric vehicle
6	Extrusion Test	No explosion, No fire	
7	Seawater immersion	No explosion, No fire	
8	Temperature cycling	No explosion, No fire, No leakage	
9	Low pressure	No explosion, No fire, No leakage	
10	Thermal runaway	No explosion, No fire	Reference: 《Technical specifications for electric bus safety》

6 Transportation

Battery for shipping should be packed in boxes with the condition of half charged (30%~50%SOC). The Violent vibration, impact extrusion, sun and rain should be prevented during shipping. The battery is suitable for cars, trains, ships, aircraft and other transportation vehicles.



7 Storage

Batteries should be stored (more than 1 month) indoor with a dry and clean environment at 0° C ~35 °C. Avoiding contact with corrosive substances and staying away from fire and heat source. The battery should be charged and discharged every 6 months. The storage SOC is between 30 ~ 50%.

8 Precautions

 1_{\sim} When charging and discharging the battery, ensure that the battery voltage, current and temperature are monitored and protected.

 2_{x} Keep the battery away from heat sources, fire sources, and other corrosive environments such as heat and strong acids and alkalis.

3. Do not short the battery or install it with incorrect polarity at any time

4. Do not mix batteries of different models or different manufacturers.

 5_{n} Do not use external force to drop, impact or puncture the battery, do not disassemble the battery or change the external structure

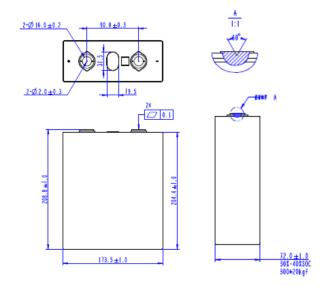
 6_{γ} When the battery is not used for a long time, please keep the battery charge at 30% $\sim 50\%$ SOC, and avoid direct sunlight or high temperature and high humidity environment.

7. When operating the battery, you need to wear protective equipment such as rubber gloves

8. If the battery leaks, smokes or is damaged, please stop using it immediately and contact us.



Appendix I: 2D battery diagram



Appendix II: Battery coding rules

	972Wh Nominal energy of battery
E304	LF304 battery model
$\begin{array}{c c c c c c c c c c c c c c c c c c c $	0001234: serial number, Serial number of the same specification cell produced on the same day, 4th to 10th
	87C: Production date cod, July 12, 2018, 1st to 3rd
	J: Production address code, J: Jingmen, H: Huizhou, 14th
	712700: Tracking code, 8th-14th, 71/72: Q7 factory 71line/72line, 8th to 9th;27,Last two digits of the work order code, 10th to 11th
	73: Specification code, LF304 Cell, 6th to 7th
$ \longrightarrow$	B: Battery type code, Lithium iron phosphate: B, 5th
	C: Product type code, Single cell: C, 4th
$ \longmapsto $	04Q: Vendor Code, EVE Power: 04Q, EVE: 02Y, 1st to 3rd



Appendix III: Battery appearance picture

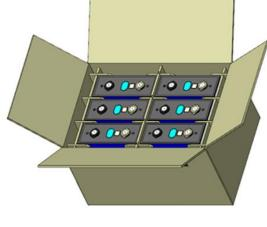








Appendix IV: Battery Packing Diagram



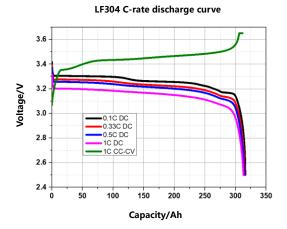
 $L \times W \times H$: 426×315×247mm



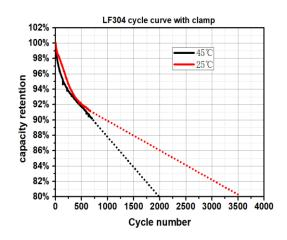
 $L \times W \times H$: 1300×1100×1148mm

Appendix V: Battery performance graph

1 C-Rate discharge performance at 25 °C



3、Cycle curve



2. Discharge performance at different temperature

